CCA ITEMS OF INTEREST

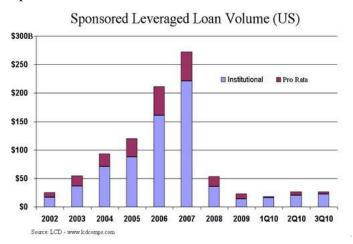
November 2010

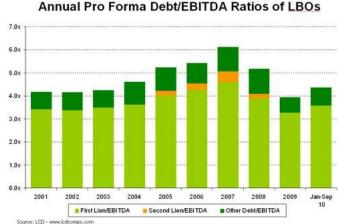
We are in the business of sharing information and knowledge. We hope that you will find a few items of value in this brief missive. Right click your mouse to open the underlying hyperlinks.

SELECTED METRICS								
	Index or	Net Change ¹		L		Year to	Last Year	
	Yield ¹	Last Qtr.	Qtr. Ave.	1 Yr. Ago		Date	YTD	Source
S&P 500	1183.26	7.41%	5.05%	14.19%	Worldwide M&A Volume ⁴	\$2,019.4B	+21%	Thomson Reuters
MSCI World Index	1616.41	9.59%	5.45%	5.46%	Venture capital funding ⁵	\$16.7B	+30%	PWC MoneyTree Report
3-month LIBOR ²	0.2888%	-17BP	-3BP	+1BP	Worldwide IPOs ⁴	\$207.3B	+151%	Thomson Reuters
10-year U.S. Treasury ³	2.63%	-31BP	Νο Δ	-78BP	Worldwide debt offerings ⁴	\$4,628.9	-10%	Thomson Reuters
Moody's Aaa bonds ³	4.75%	+5BP	+19BP	-78BP	PIPE financings ⁶	\$23.5B	-32%	PrivateRaise
Moody's Baa bonds ³	5.78%	-7BP	+10BP	-49B	Business bankruptcy filings ⁵	43,106	-5%	Amer. Bankruptcy Institute
¹ As of or for the period ended 10/29/10 ² The Wall Street Journal ³ Federal Reserve Board ⁴ YTD 11/11/10 ⁵ YTD 9/30/10 ⁶ YTD 10/31/10 ⁶ YTD 11/11/10 vs. 2009								

Mergers & Acquisitions

• LBO loan volume remains low, as well as amounts of leverage acceptable to lenders, compared to the frothy levels that reached a peak during 2007. EBITDA capitalization multiples may seem comparable or even high compared to those seen in recent years because, in many cases, they are calculated in relation to depressed levels of EBITDA. Some LBO sponsors may be willing to pay higher multiples because of lower required rates of return and/or higher earnings growth expectations.





Avg. Equity Contribution to LBOs

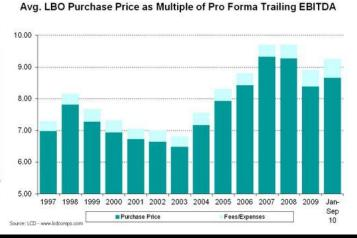
80%

40%

40%

1997 1998 1999 2000 2001 2002 2003 2004 2005 2006 2007 2008 2009 Jan
Retained Equity / Vendor Financing © Contributed Equity

Source: LCD - www.ldcomps.com



Private Equity

- Since inception IRRs through 12/31/09 of buyout funds vintage years 1995 through 1999:
 - 1st quartile 19.7% 2nd quartile 9.0% 3rd quartile 0.6%
 - These funds should have run the full cycle, with substantially all of their portfolio companies achieving whatever exit strategy is attainable
 - Lack of high correlation of returns is justification by PE managers of rationale for carried interest
 - http://www.preqin.com/docs/samples/2010 Preqin Performance Monitor Sample Pages.pdf?rnd=1
- Second quarter results for the State Street Private Equity Index, released on 10/22/10, are summarized below:

STATE STREET PRIVATE EQUITY INDEX AS OF JUNE 30, 2010				
	Number of	Commitments	Since Inception	
Strategy	Funds	(\$Billion US)	IRR	
Buyout	849	\$1,191.5	11.42%	
Venture capital	793	256.6	8.71%	
Mezzanine and distressed	217	201.1	11.17%	
Total	1,859	1,649.2	10.96%	
U.S.	1,510	1,238.3	11.18%	
Europe	205	317.3	12.13%	
Rest of the world	144	93.6	3.32%	

Business Financing

- SBA Growth Capital Program provided a record level of \$1.59B in financing during fiscal 2010
 - 21 new SBIC licenses were issued during fiscal 2010—a 130% increase over the previous 4-year average
 - http://www.sba.gov/idc/groups/public/documents/sba_homepage/news_release_10-60.pdf

Pink Sheets to Change Color

- It is anticipated that by early next year the largest marketplace for U.S. equities will be rebranded, with its name expected be changed from Pink OTC Markets Inc. to OTC Market Groups Inc.
 - Over 80% of market maker quotes in OTC securities are published on the Pink OTC Markets platform, vs. 20% on the OTCBBTM
- What are the differences between the OTCQX®, OTCQBTM, Pink Sheets®, and OTC Bulletin Board?

OTC MARKET COMPARISON						
		Pink OTC Markets		OTC Bulletin Board		
	otc Q X	otcqb	Pink Sheets Current Information	BBOOTCBB		
# of securities	105	3,815	5,416	53 (quoted on OTCBB only)		
Quality control listing process?	✓	×	×	*		
Shells & financially troubled companies permitted?	*	✓	✓	✓		
Reporting standards	SEC, IFRS, or alternative	SEC	SEC, IFRS, or alternative	SEC		
Electronic trading platform?	✓	✓	✓	*		
FINRA regulates trading?	✓	✓	✓	✓		
Market maker quotes	49,712					
Market maker quotes 49,712 10,555 Source: Pink OTC Markets Inc.; data as of 4/5/10						

• Learn more about the basic flavors of the OTC market at http://www.otcmarkets.com/otcqb/learn/otc-market-tiers

NASDAQ Overview

NASDAQ INITIAL LISTING COMPARISON					
	Global Select Market	Global Market	Capital Market		
# of companies	1,374	1,047	492		
Financial requirements	4 alternative standards based on pre- tax earnings, cash flows, market capitalization, revenues, and/or total assets	4 less stringent alternative standards (vs. Global Select Market) based on pretax income from continuing operations, stockholders' equity, market capitalization of listed securities and/or total assets	3 less stringent alternative stds. (vs. Global Mkt.) based on stockholders' equity, market capitalization of public stock, operating history, market value of listed securities, and/or net income from continuing operations		
Bid Price	\$4/share	\$4/share	\$4/share		
Publicly held shares	1,250,000	1,100,000	1,000,000		
Round lot shareholders	450 or 2,200, depending on above	400	300		
MV of public shares	\$45,000,000	\$8 - \$20MM, depending on above	\$5 - \$15MM, depending on above		
Market makers	3 or 4, depending on above	3 or 4, depending on above	3		
Corporate governance	Yes	Yes	Yes		
http://www.nasdaq.com/about/nasdaq listing req fees.pdf					

Financial Reporting

- The timetable for convergence between U.S. GAAP and IFRS continues to be pushed back to 2014 or 2015—perhaps http://www.cpa2biz.com/Content/media/PRODUCER_CONTENT/Newsletters/Articles_2010/CPA/Oct/IFRS_US.jsp
- IFRS FAQs http://www.ifrs.com/ifrs_faqs.html#q19
- Learn more than most people would care to know about the similarities and differences between U.S. GAAP and IFRS in the 244-page publication by PWC that you can download at http://www.pwc.com/us/en/issues/ifrs-reporting/publications/ifrs-and-us-gaap-similarities-and-differences-september-2010.jhtml

Professional Fees

• The Bankruptcy Reform Act of 1978 was intended to facilitate the rehabilitation, rather than liquidation, of bankrupt companies by, among other things, enabling them to retain the professionals needed to assist in the process. By allowing firms to charge rates commensurate with those charged for comparable services outside the bankruptcy settings, bankruptcy ceased to be the backwaters of the legal and accounting professions. The full disclosure required in bankruptcy fee application provides a means for assessing the going rate for professional services. Perusal of recent fee applications by major law firms and Big Four accounting firms in the Southern District of New York revealed the following:

RANGE OF HOURLY RATES IN A SAMPLE OF RECENT BANKRUPTCY CASES					
Attorneys Minimum Maximum Accountants Minimum Max			Maximum		
Paraprofessionals	\$105	\$320	Paraprofessionals	\$75	\$125
Associates	\$275	\$750	Staff & senior accountants	\$155	\$460
Partners	\$485	\$960	\$960 Managers & senior managers \$285		\$700
Partners & principals \$388 \$820					
Source: bankruptcy fee applications					

• Hourly charges can certainly add up. Professional fees on the Lehman Brothers case have topped the \$1 billion mark through September 2010. Is that excessive? By some benchmarks it is not. The company reported assets of \$639 billion—roughly 6 times that of WorldCom and 10 times that of Enron. Who has received the most fees to date?

FEES IN THE LEHMAN BROTHERS CASE THROUGH SEPTEMBER 2010					
Firm	Fees Received	Activity			
Alvarez & Marsal LLC	\$356.4 million	Restructuring adviser			
Weil, Gotshal & Manges LLP	\$237.0 million	Lehman bankruptcy counsel			
Milbank, Tweed, Hadley & McCloy LLP	\$71.2 million	Attorneys to official committee of unsecured creditors			
Jenner & Block LLP	\$57.8 million	Court-appointed examiner			
Jones Day	\$38.3 million	Litigation counsel			
		Source: The New York Times			

Litigation

Federal securities law class action litigation fell to its lowest semi-annual level since the first half of 2007 http://www.cornerstone.com/files/Publication/a4e3e805-e0c7-4c6f-9f1c-3cee924a6b19/Presentation/PublicationAttachment/28990788-04f9-4ffd-938f-419be91146b6/Cornerstone_Research_Filings_2010_Mid_Year_Assessment.pdf

Articles

- "The Cost of Going Public Within the United States" http://www.stockexchangelistings.com/2010/09/the-cost-of-going-public-within-the-united-states/
- "Shopping Used Private Equity" http://money.cnn.com/2010/08/06/pf/private_equity_drean.fortune/index.htm
- Are Fairness Opinions Really Fair? http://69.175.2.130/~finman/Publications/JAF/2009/Shaked.pdf
- "The Impact of the Crisis on . . . Investment Banking Fees" http://www.efinancialnews.com/story/2010-09-16/the-impact-of-the-crisis-on-investment-banking-fees
- For your kids: "Best Jobs in America" http://money.cnn.com/magazines/moneymag/bestjobs/2010/
- For you (if the kids ever get off your payroll): "Retirement Calculator" http://moneycentral.msn.com/retire/planner.aspx
- Have fun estimating your life expectancy with the Life Expectancy Game http://www.northwesternmutual.com/learning-center/the-longevity-game.aspx

Upcoming Seminars

- R. G. Quintero & Co. CFA Review:
 - Weekday, weekend, and intensive-review CFA examination prep courses for Levels I, II, and III
 - Midtown Manhattan and Stamford, Connecticut beginning January 2011 (July 2011 for the December CFA Exam)
- Offered at various dates throughout the United States through Center for Professional Education, Inc., (800) 544-1114:
 - Business Combinations & Consolidations (emphasis on applying FASB 141R and 142)
 - Due Diligence: Steps to Securing a Good Deal
 - Fair Value Accounting: Impact of FAS 157 and Beyond
- Fair Value Accounting: Valuation Techniques
- Financial Restructuring & Bankruptcy
- Mergers & Acquisitions: A Current Guide to Deal-Making
- Stock-Based Compensation (FASB 123R)
- In-house programs, offered at leading financial institutions, CPA firms, and law firms:
 - Fair Value Accounting Applications for Private Equity Firms
 - Financial Restructuring
 - What Attorneys Should Glean from Financial Statements
 - Call us at (212) 327-0200 for further information or visit http://www.rgquintero.com/5873.html to see a list of our most frequent course offerings

Our Services

- Chartered Capital Advisers:
 - Valuations of businesses, intangible assets, goodwill, stock options, and other financial instruments
 - Transaction advisory services and fairness opinions
 - Litigation-support services

- R. G. Quintero & Co.:
 - Bankruptcy, insolvency & financial restructuring services
 - Forensic accounting
- Litigation-support services
- Financial training

Kev Contacts

- Ronald G. Quintero, CPA, CFA, ABV (212) 327-0200 q@charteredcapital.com or q@rgquintero.com
- Zafar Bin Basher, CPA, CFF, ABV (516) 965-5747 (cell) zbb@charteredcapital.com
- William D. Betts, Jr., (508) 207-3309 (cell) betts@charteredcapital.com
- George C. Papaionnou, (917) 887-0914 (cell) gp@charteredcapital.com

Postscript

• This newsletter is provided at no cost to our friends and clients. It may not be construed as investment, legal, tax, or accounting advice. Please contact us at info@charteredcapital.com if you wish to add a colleague to our mailing list, update your email contact, or be removed from our mailing list. Our mission is to be of service.